










Lesson 11


Relationships



Draw a circle around the picture that has something in common with the first picture.

1.  a.  b.  c. 

2.  a.  b.  c. 

3.  a.  b.  c. 

4.  a.  b.  c. 

5.  a.  b.  c. 